

## **Verwol Slimline Clearvision Single**

## Verwol Slimline Clearvision Single product sheet

The Verwol Slimline Clearvision Single<sup>™</sup> is a glazed architectural wall with great sound insulation features. Perfectly suitable for offices where speech privacy and quiet areas are desirable.

The Slimline Clearvision Single is manufactured and delivered with the Cradle to Cradle (C2C) Silver certificate. C2C is now officially marked as the highest standard when it comes down to sustainability in the US and Europe





#### Track colors

The Slimline head- and base tracks are available in black (RAL 7021), white (RAL 9010) and grey (RAL 7035).







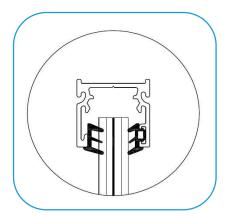


# **Verwol Slimline Clearvision Single**

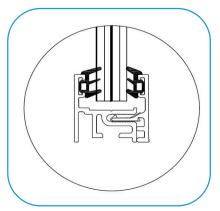
## Technical characteristics

Thickness:
Panel width:
Height:
Head tracks:
Base Tracks:
Sound insulation:
Glass to glass connecion:

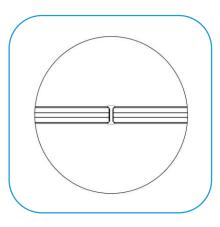
25mm. / [1"] up to 900mm [36"] max. 3.000mm [10"] aluminium, 30mm high [1-1/4"] aluminium, 30mm high [1-1/4"] Rw=36dB Flush joint



Head track



Base track



Flush joint glass connection

